UiPath 2020.10 LTS Release Partner Technical Mastermind APAC + INDIA region

Session 4 of 6: Process Understanding 20.10

3rd Nov 2020



20.10 Partner Enablement Plan



In order to enable partner for the 20.10 release earlier than in previous release we are planning to conduct the following types of Sales and Technical enablement:

Sales Enablement

Partner Mastermind Webinar 14th Oct 2020



Global Partner Webinar 11th Nov 2020

Technical Enablement

Technical Live Session

1.5-2 Hour Sessions for Each Product Family 27th Oct – 12th Nov 2020

Technical Self Learning

in Partner Academy

Technical Documentation

in Partner Portal




2020.10 Launch Partner Tech Mastermind Sessions



Phase	Webinar Topics	Date
	Explore the enhancements to RPA Testing, Application Testing and Test Manager.	Register now
्रं Testing	 Support for custom fields and attachments Microsoft Azure Devops connector Xray connector for Jira SAP Fiori support Synthetic Test Data Generator Activity and more 	27th October 2020 at 10:00 am IST/12:30 pm SGT
♠ AI/ML	Manage and Scale with AI. AlFabric (multi-node support with MS Azure AKS, Docker EE, Integration with Data Manager and more) Document Understanding (UiPath Document OCR enhanced, automatic model retrain and more)	Register now 28th October 2020 at 10:00 am IST/12:30 pm SGT
Cloud Services	Start Instantly and Scale Faster with new and improved Automation Cloud, Insights and Orchestrator SOC 2 type 1 certification Cloud Robots on Azure and AWS Customer Table Monitoring and Management	Register now 2nd November 2020 at 10:00 am IST/12:30 pm SGT



Speakers and Panellists



Roxana Ionicioiu
Process Understanding
Specialist



Shalini Tewary
Senior Pre-Sales Engineer

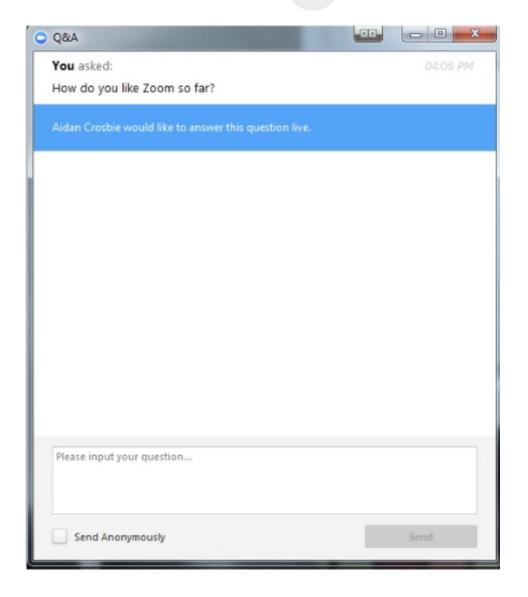


Quick Housekeeping notes

- Please enter your question in the Q&A box.
- We will address the questions along the way, at the end of the presentation or by follow up email.

FAQ: Is this webinar recorded?

Yes, this webinar is recorded and will be shared in Partner Portal or a dedicated webpage.





Disclaimer

The following information is considered UiPath Internal and Business Partner only. For any additional materials, please contact your UiPath Partner Manager.





Measure & Govern

Measure and govern automation programs to align with business outcomes





Discover automation opportunities powered by Al and your people



Build

Build automations quickly, from the simple to the advanced



Manage

Manage, deploy, and optimize automation at enterprise scale



Run

Run automations through robots that work with your applications and data



Engage

Engage people and robots as one team for seamless process collaboration

Automation Hub Task Capture **Process Mining** Task Mining

Studio Family **Document Understanding** Marketplace and Integrations

Orchestrator Test Manager Al Fabric Insights

Attended Robots Unattended Robots Test Robots

Apps Assistant **Action Center** Chatbots











7





Measure & Govern

Measure and govern automation programs to align with business outcomes





-Ω- Discover

Discover automation opportunities powered by Al and your people



Build automations quickly, from the simple to the advanced



Manage

Manage, deploy, and optimize automation at enterprise scale



Run

Run automations through robots that work with your applications and data



Engage

Engage people and robots as one team for seamless process collaboration

Automation Hub Task Capture **Process Mining** Task Mining

Studio Family **Document Understanding** Marketplace and Integrations

Orchestrator Test Manager Al Fabric Insights

Attended Robots Unattended Robots Test Robots

Apps Assistant **Action Center** Chatbots











Become a fully automated enterprise with the UiPath Platform



Discover processes from any angle

Complementary solutions that work together to deliver complete Process Understanding

Ui Path Automation Hub

Crowdsource ideas from your employees

Ui Path Task Capture

Automatically capture and document processes as you work

Ui Path Process Mining

Analyze data from your line of business applications to continuously understand and optimize end-to-end processes Ui Path Task Mining

. . . .

Analyze the work people do to find everyday, repetitive tasks to automate

Agenda



- 01 Automation Hub
- 02 Task Capture
- 03 Process Mining
- 04 Task Mining
- 05 Additional Resources
- 06 Q&A



Automation Hub





Agenda Automaton Hub



- 01 What is Automation Hub?
- 102 How does Automation Hub fit in our strategy?
- 03 What benefits Automation Hub brings?
- 04 Who is Automation Hub for?
- 05 Competition
- 06 Licensing
- 07 Marketing Messaging
- 08 What's new?
- 09 How does it work? (Demo)



Automation Hub: What is it?

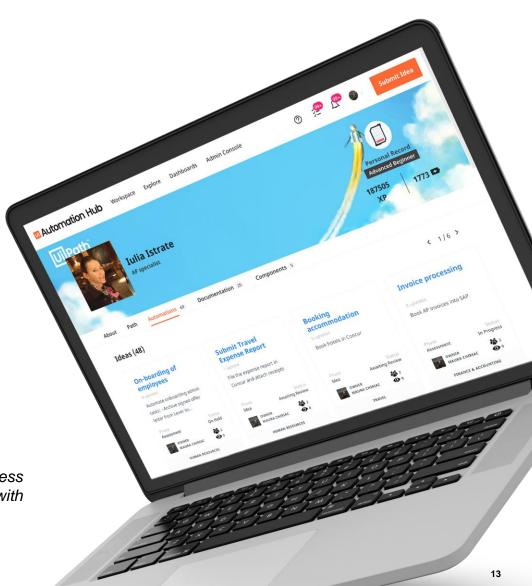


Scientifically discover automation opportunities, powered by AI and your people

Where your company...

- Connects to drive automation opportunities
- Identifies and manages automation pipeline
- Stores process documentation
- Securely leverages reusable automation components

Identify and manage automation pipeline, store process documentation, and securely leverage reusable components with one easy to use, cloud-based solution.





How does Automation Hub fit in our strategy?

Scale RPA

Enable a robot for every human

Accelerate adoption of core platform

Increase core product stickiness

Automation Hub - What benefits it brings?





Build an 'automation first' mindset across distributed teams



Pick automations consistently with a comprehensive algorithm



Manage their automation pipeline centrally









B/S/H/







Visualize and control their automation program instantly



Accelerate their RPA implementation time



Store all process documentation, deliverables, and components in one place

Automation Hub - Who is it for?









The CoE Owners

- Manage high-scale automation, end to end
- Ditch your pipeline spreadsheets
- Build and manage a great pipeline
- Standardize, share, and reuse components
- Easily track progress and impact

Executives

- Increase your automation program's ROI by prioritizing automations better
- Drive automation adoption by empowering anyone organization-wide to submit automation ideas

Idea Contributors

- Get a robot to do the work you hate
- > Be rewarded for ideas
- See the impact of your experience
- ➤ Collaborate and learn

Citizen Developers

- Share your personal time-saving automations
- Make your team more effective
- Help scale the CoE through your expertise
- Add to your automation resume

Automation Hub – Competition



Feature	Ui	Other Competitors
Opportunity Identifier / Pipeline Manager		•
ROI Calculator		
Documentation Repository	•	0
Component Gallery		•
Enterprise Community	•	•
Performance Dashboards	•	\circ
Citizen Developer Support		0

- Automation Hub is the only player on the market combining the following features: Opportunity Identifier / Pipeline Manager, ROI Calculator, Documentation Repository, Component Gallery, Enterprise Community, Performance Dashboards, and Citizen Developer support.
- Automation Hub is particularly unique in that it allows the CoE to manage multivendor environments, which means a CoE can have one tool to tell their RPA story (even if it includes multiple solutions)
- Spreadsheets to manage automation pipeline (vs. Automation Hub)

Automation Hub - Licensing



Free Two-Month Trial

Start collecting automation ideas in minutes at UiPath.com/AutomationHub

Standard Plan

- Flat Fee / Year
- Each Automation Hub instance includes unlimited Automation Hub users
- Unlimited Task Capture use is also bundled



Daniel Robus • 1st

Go To Market Executive at North Wind Digital

I am officially BLOWN AWAY! I have been working with #UiPath Automation Hub trial - going where no Daniel should go, into the application side of the life. No manual or training course required to identify a process for automation and calculate the potential for automation.



WOW

Daisy Morales Ramirez • 1st

2mo (edited) ···

Entrepreneur, artist, disruptive leader, implementation manager - people ...

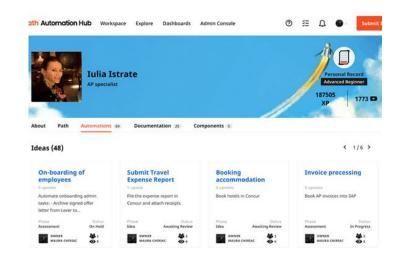
Recommended for everyone that wants or currently has an Automation CoE. It helps build the platform and be prepared to launch fast! And I can assure people will love it!

Like · 💍 2 Reply

Marketing Message

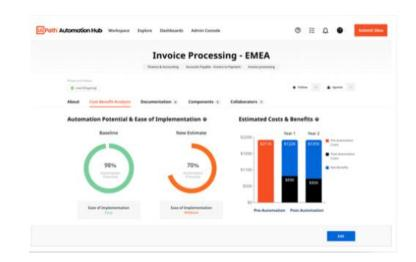


Scale up with the power of crowdsourcing



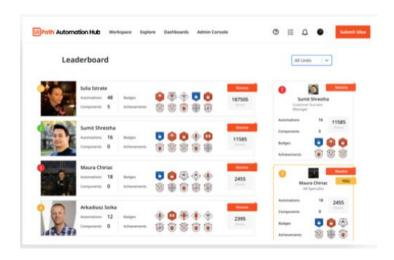
Gather ideas from employees with a simple submission process.

Inspire contributors to keep contributing



Engage and reward top contributors to create a thriving and evergreen automation program.

Centrally manage your automation pipeline

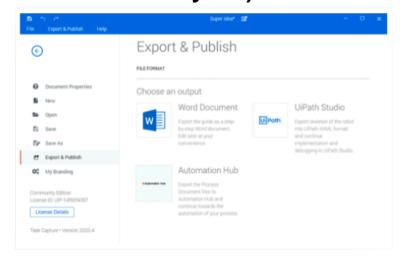


See and control everything from idea to production, from your own command center.

Marketing Message

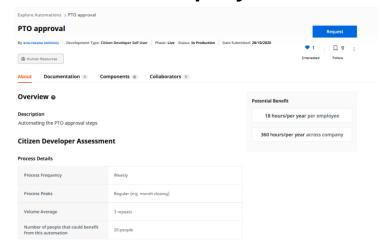


Autogenerate docs for devs (and everyone)



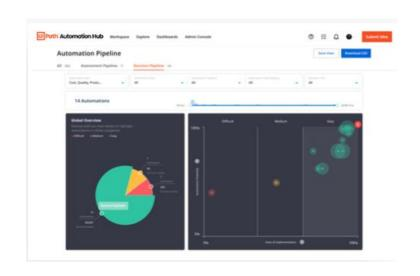
Run <u>Task Capture</u> to 'take a selfie' of a process. Export the process as PDDs or XAML files so your business analysts and developers can start building right away.

Share automations across your company



Govern automations from Citizen Developers, create a thriving automation community.

Use data to prioritize your pipeline



Let an algorithm show you what's worth automating by using the automation assessment score.



The UiPath Platform: Discover



Scientifically discover automation opportunities, powered by AI and your people

Automation Hub 20.10 features:

- Planning Report
- Cost Report
- Task Capture Integration
- Categories
- Tenant Settings
- Enhanced Role Based Access
- Open API
- Citizen Developers Flow

Other Capabilities





Description

 Comparison between the Baseline and the Actual Cycle time for Live automations

Customer Benefit

- Exportable data related to project planning.
- Identify under- or over-estimations of the implementation efforts

Planning for Live Automations

			Baseline 4 Days	ANALYSIS	
Automation Name	Launch Date 🏻 🗸	Hierarchy 🔻	Baseline	Actual	Delta
Physical counts Date submitted: 03/12/20	03/24/2020	Finance & Accounting Order to Pay Lincoive to Cash		2 Days	▼ 2 Days
Physical counts Date submitted: 03/12/20	03/24/2020	Finance & Accounting Order to Pay Incoive to Cash		2 Days	▼ 2 Days
Physical counts Date submitted: 03/12/20	03/24/2020	Finance & Accounting Order to Pay Lincoive to Cash	4 Days	2 Dirys	▼ 2 Days
Physical counts Date submitted: 03/12/2019	03/24/2020	Finance & Accounting Order to Pay Incoive to Cash	4 Days	2 Days	▼ 2 Days

You can also check the recording from demo day for more details here



Automation Hub: Cost Report for live automations



Description

 Built-in report with the key statistics from Cost Benefit Analysis section for Live automations

Customer Benefit

- Exportable data related to cost benefit analysis indicators
- Identify and compare implementation and running costs for live automations

Costs for Live Automations

1 - 10 of 20

Q Search...

Sort: Launch Date

	VOLUMES PER YEAR			
Automation Name	Total	Human After Automation	Robot Final After Automation	
Loan Processing Last Modified: 07/13/2020 Date Submitted: 07/10/2020	0	0	0	
Credit Notes Last Modified: 06/09/2020 Date Submitted: 04/27/2020	39150	3915	35235	
Onboarding of new employee Last Modified: 06/04/2020 Date Submitted: 09/09/2019	52000	18200	33800	



Automation Hub: Task Capture Integration



Description

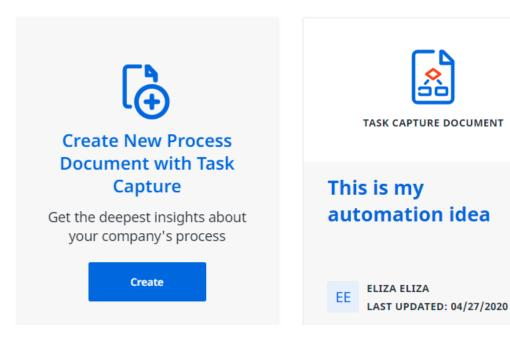
- Launch task capture directly from Automation Hub;
- Save the output recorded with Task Capture
- Edit existing Task Capture Documents

Customer Benefit

 Seamless experience in documenting automation ideas for live automations



Automation Files



You can also check the recording from demo day for more details <u>here</u>







Problem statement

- Everyone can see all the ideas from every department.
- When bigger organization scale up, the ideas can be shared with everyone, but approval has to be by grouping or approved by each dept Program managers.

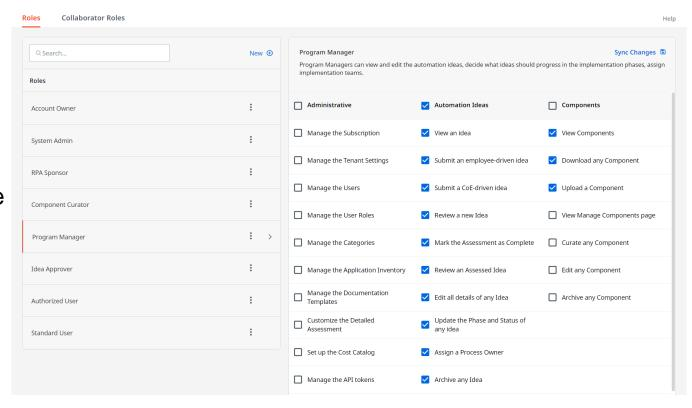
Description

 Secure user layers in the tenant by partitioning control in the automation pipeline and granting access rights granularly per view.

Customer Benefit

- Keep decision makers focused on their areas of responsibility
- Configure what users should be allowed to access from the pipeline

User Roles and Permissions



You can also check the recording from demo day for more details here



Automation Hub: Categories (ex. Hierarchies)

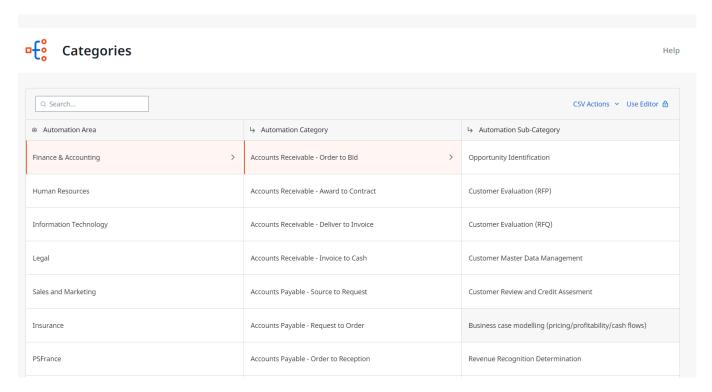


Description

 Configure new categories by importing a CSV template populated with the relevant data

Customer Benefit

- Start fast with a structure that makes sense to your organization
- Easily define new categories, in a fast way, at your own pace



You can also check the recording from demo day for more details here



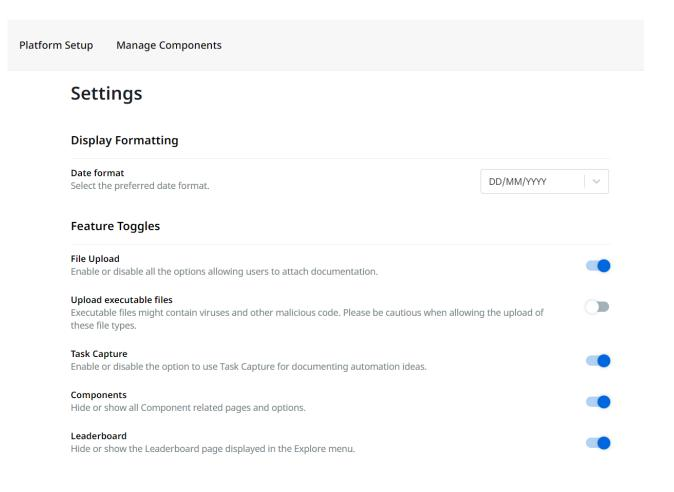


Description

 Easily configure the availability of certain Automation Hub functionalities in the tenant: File Upload, Task Capture, Components, Leaderboard

Customer Benefit

- Remain in control of what data gets shared in cloud
- Become compliant with local regulations
- · Use only the features that you need



You can also check the recording from demo day for more details <u>here</u>

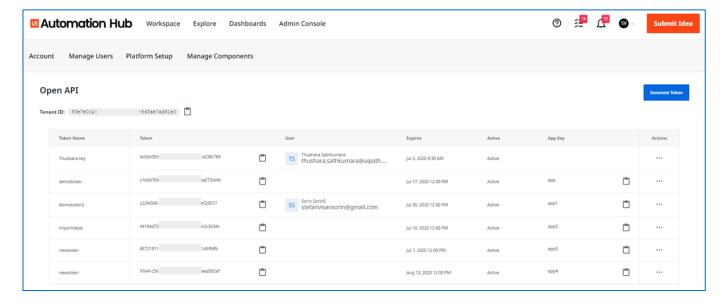


Description

 The Automation Hub Open API will allow customers to interact programmatically with the features offered by Automation Hub

Customer Benefit

- Enable customers to build integrations with their existing external applications;
- Import and Export their data easily from Automation Hub



You can also check the recording from demo day for more details <u>here</u> and the feature walkthrough <u>here</u>



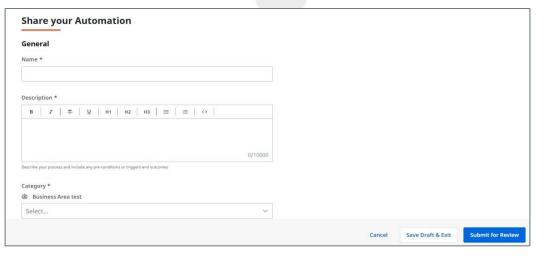


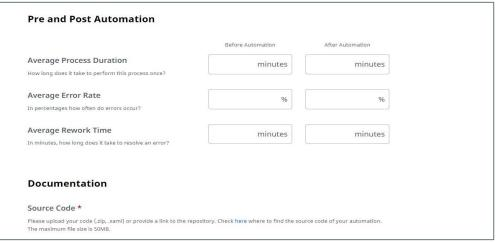
- Shorter flow to share automations built for own usage
- Business and Technical reviews for covering the governance

Customer Benefit

- Impact the automation program with your own work
- Build a new space where the automation consumer can discover ready-to-use automations









Demo







Task Capture



Agenda Task Capture



- 01 What is Task Capture?
- 102 How does Task Capture fit in our strategy?
- 03 What benefits Task Capture brings?
- 04 Who is Task Capture for?
- 05 Licensing
- 06 Marketing Messaging
- 07 What's new for Task Capture?
- 08 How does it work? (Demo)



The UiPath Platform: Task Capture



Scientifically discover automation opportunities, powered by AI and your people

- Task Capture assembles step-bystep workflows into easily-digestible documentation
- We can all "take selfies" of our expertise, and create automation candidates from Task Capture processes



1 Document



Automatically capture every single detail of your process including number of steps and execution time

Enhance



Clarify each process step with a text description and enhance your document using a powerful editing toolset

3 Implement



Get your RPA documentation, share it with leaders, and ignite your digital transformation

How does Task Capture fit in our strategy?

- Engages users to the UiPath platform by enabling the possibility of generating Studio robot skeleton
- Improves the relationship between BA's and RPA Developers (no more PDD delays)
- Works with Automation Hub to give you one place for all your documentation



Task Capture - What benefits Task Capture brings?





Who needs Task Capture?



SMEs, BAs and Business Users

- Make your expertise count
- Be ready for sharing and work handoffs
- Fast-track an automation project



CoE leaders

- Align Business
 Analysts and RPA developers
- Build a complete library of process docs
- Capture your most complex workflows



The C-Suite

- Be prepared for emergencies and audits
- Build, keep, and share institutional knowledge
- Help transforming your business





RPA developers

- Get documentation from process owners without churn or delay
- Export workflows to Studio in seconds
- Document existing automations, too

Licensing



Bundled with Automation Hub

Task Capture is <u>included with Automation</u>
 <u>Hub</u>

User Role SKU

Included in the package for every <u>User</u>
 Role

Community Edition

 You can access the Community Edition here

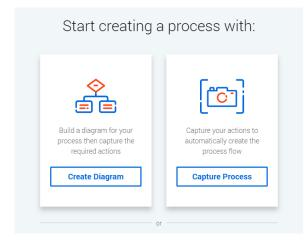


"As a business analyst, it's my best friend!"

Marketing Message



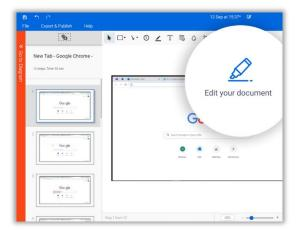
Take a selfie of your work




Document work just by doing it



Edit the output with ease



Export and share your process docs



Simply click "Capture Process" and start going through your regular workflow. Don't forget to smile.

Task Capture automatically generates a process map from application screenshots and window names, along with titles and descriptions of each step...

If the auto-generated document needs some tweaks, no problem. It's simple to enhance images, add notes, and change text Make it easy for development teams to get right to work by autogenerating a PDD or XAML file and exporting directly into Automation Hub (for CoEs) or Studio (for developers).



The UiPath Platform: Discover



Scientifically discover automation opportunities, powered by AI and your people

Task Capture

- Enhanced the integration with
 - Automation Hub
- .MSI installation
- Actions limitation
- Hotkeys improvement
- Warning message for loading broken PDD templates

Key points for 20.10

Released focused for improving the user experience and the overall quality of the product and documentation



Task Capture: Actions Limitation

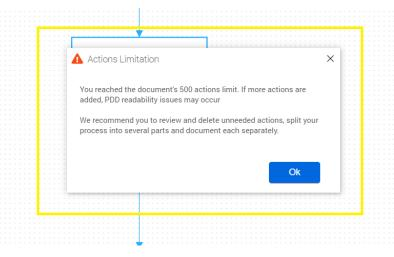


Description

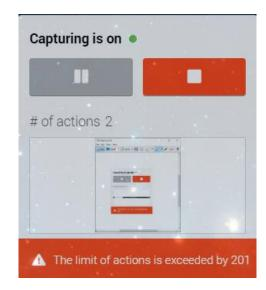
- Introducing multiple warning messages in order to let the user know when the 500 actions per document limit was exceeded
- The user would still be able to record multiple actions if he/she chooses to continue despite the warning messages

Customer Benefit

 Providing a better visibility of the main product goal – generate clear and informative process documentation









Task Capture: Enhanced Automation Hub Integration



Description

With this enhancement, more information related to a process, which is already available in Automation Hub is automatically filled in a PDD when Task Capture is used to document an idea submitted in Automation Hub. Besides the Process Area, Department, and Short Description, the below data corresponding to the idea's Detailed Assessment is automatically included in the PDD:

- Process Schedule and frequency
- Number of times the process is run by selected frequency
- Peak Periods
- Number of persons performing the process

Customer Benefit

This results in eliminating the manual steps needed for filling in the information which is already available in the application which leads to faster PDD creation and increased customer satisfaction.

Process Details

Process Frequency	Quarterly
Process Peaks	There are no peaks
Volume Average	1 repeats
Number of people that could benefit from this automation	1000 people



Task Capture: .MSI installation



Description

 To enhance the installation process and offer an alternative to the .exe installation file, users can now choose the new .msi installer. This provides an efficient distribution of the app among the company

Customer Benefit

- Improving the installation process by facilitating the per-machine type of installation
- Application activation for many users at once

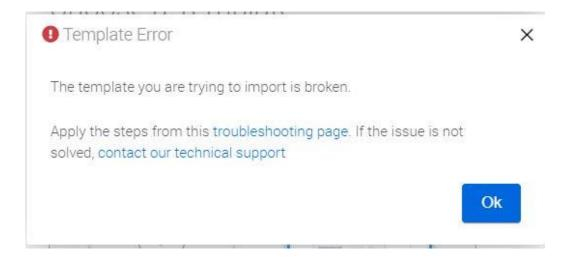


Task Capture: Minor Improvements



PDD template notification

Now you are notified by a warning message when trying to upload a broken or invalid PDD template.



Other improvement

- Better visibility for diagram elements automatically selecting the last captured Sequence of the diagram and displaying the actions list
- The tool's logo design is changed
- Hotkey used for dragging the Diagram and Image Viewport is updated to the Space key like other products
- Shifted diagram elements when copy/pasting





Demo





Process Mining

3



Agenda Process Mining



- 01 What is Process Mining?
- 102 How does Process Mining fit in our strategy?
- 03 What benefits Process Mining brings?
- 04 Who is Process Mining for?
- 05 Competition
- 06 Licensing
- 07 Marketing Messaging
- 08 What's new for Process Mining?
- 09 How does it work? (Demo)



The UiPath Platform: Process Mining



Process Mining connects directly to your data sources and turns raw data into intuitive visualizations that help you discover, automate and monitor your processes, continuously.



Capture

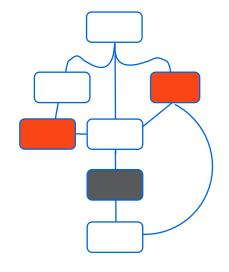
digital footprints left

behind in your systems

and applications

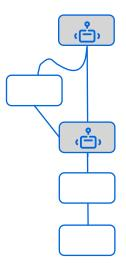


servicenow



Visualize

all bottlenecks, inefficiencies, variations and exceptions



Streamline

your processes with automation



Monitor and automate continuously

Process Mining - What benefits it brings or problems it solves?



Challenge



Processes that cross different departments



Processes that cross different systems



Unpredictable processes that are vulnerable to disruption



Lack of visibility into processes leading to trial and error approach to automation

Impact on the business



Siloed ways of working that feed inefficiency



Inability to pin down and improve complex processes



Loss of market share and reduced competitiveness



Increased chances of automation failure

Process Mining + Automation A Perfect Fit



Process Mining



Instant transparency into your process for easy identification of process pain points



Know what to automate and what needs to be improved before automation



Continuously monitor your process, and ensure automation has the intended result

Automation



Emulates a person by executing manual, repetitive tasks



Makes decisions based on set rules



Seamlessly integrates with existing applications

UiPath Process Mining Who needs it?






Business Users

Focus on business

- Analyzing processes
- Monitoring performance
- Increasing efficiency
- Minimizing risk
- Managing Compliance
- Improving KPI's



Developers

Focus on technology

- Extracting data
- Developing applications
- Designing dashboards
- Visualizing processes
- Calculating KPI's

Process Mining - Competition





Other Competitors





Platform built for Hyperautomation, where the combination of Process Mining & RPA are the quickest route to effective process transformation.

Business logic



Allows set up of business 'tags' to automatically detect and flag cases that meet tag criteria. Allows for custom KPI reporting for each process.

Hosting options



On premises and private cloud model for enhanced control and security of the process mining platform.

Data transformation



Powerful and integrated data transformation layer (ETL) directly connects to data sources and combines multiple data sources.

Connectors



Connector templates for standard system configurations. ETL layer provides significant flexibility in altering connectors and integrating with other data. Catching up fast with process specific connectors.

Commercial model



Simple, flexible and cost effective, with no limit to the number of processes that can be mined per server.



Views Process Mining as the critical platform for process transformation, with RPA as an ancillary tool. Other competitors does not have integrated RPA.



Out-of-the-box standard process KPIs are tracked but lacks the ability to create custom KPIs.



Cloud-hosted software-as-a-service.



No data transformation layer, must use a third-party tool. Complex implementation when using data from systems that don't fit standard connector or multiple data sources.



Many out-of-the-box process apps, however they are developed for standard system configurations and require more complex effort to alter from the standard connector.



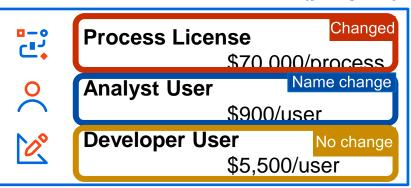
Licensed by process. Additional license and cost for each process to load/analyze. User licenses included with high-cost process license.

© 2005–2020 UiPath. All rights reserved.

Pricing Model & Licensing - What changes?



Old Model Process Based (per year)





New Model

User based (per year)

Changed



\$20,000/server



Many customers use separate servers for different departments, but we don't place a limit on the number of processes a server can run.

Name change

Business User

\$900/user



Full insight into the processes of your organization. Detect inefficiencies and RPA opportunities. Monitor performance and compliance and utilize UiPath Action Center to proactively optimize your processes.

No change



Developer User

\$5,500/user

Full access to the design and development functionality of UiPath Process Mining and the entire UiPath RPA Platform, develop, customize and administrate platform applications.

Non-production server \$4,000

Marketing Messaging

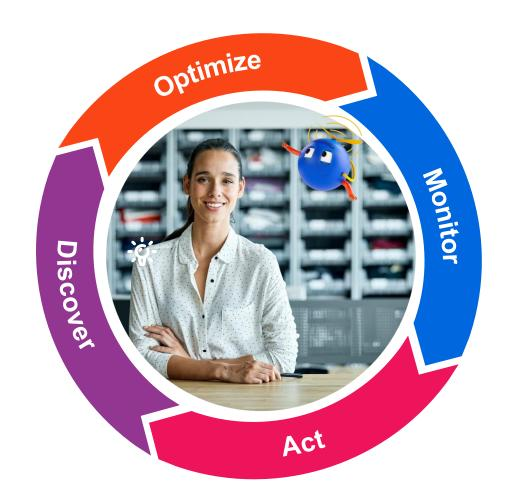


Combine Process Mining & Automation to continuously **Discover, Automate, Monitor and Act**.

First, discover and automate...

Fully understand the real end-to-end processes and discover automation potential.

Increase efficiency and reduce risk through automation.

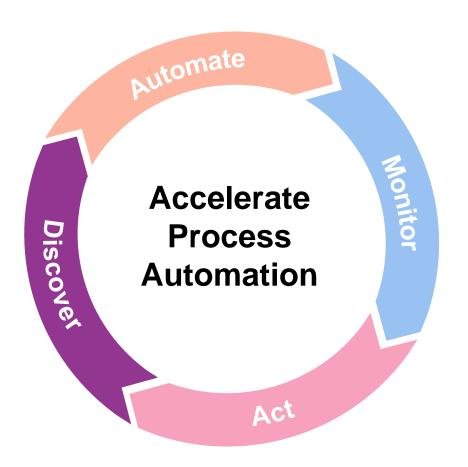


Then, monitor and act

Monitor how automation performs in the context of end-to-end-processes.

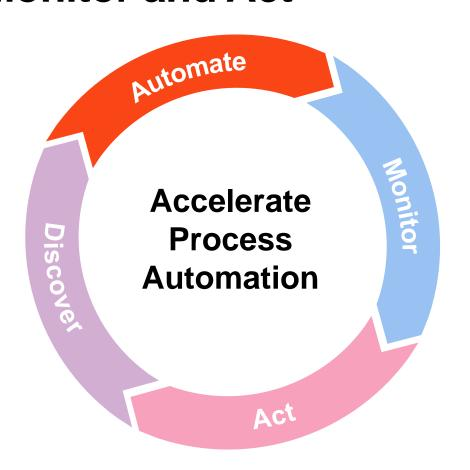
Make automation and optimization continuous, taking corrective action to stay on track.





- Capture digital footprints left behind in your systems and applications like SAP, Salesforce and Oracle
- Transform raw event data into intuitive process graphs and dashboards using a powerful data transformation layer (ETL)
- Chronicle your entire process from start to finish, and all the different ways it was performed
- Discover process bottlenecks, rework and variations that are ripe for automation



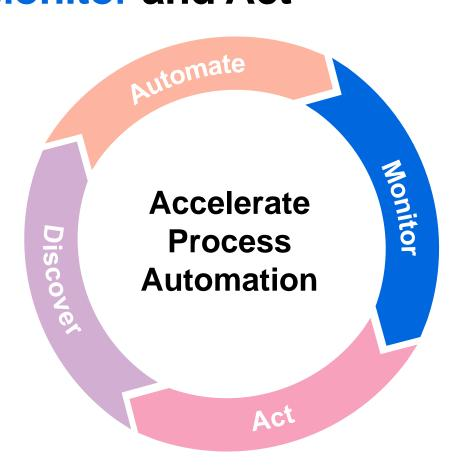


 Zero in on what should be automated first, how to do it, and what the return of your efforts will be

 Plan a strategic combination of process automation, standardization and optimization initiatives

 Deploy best in class UiPath automation capabilities to progress quickly with process optimization



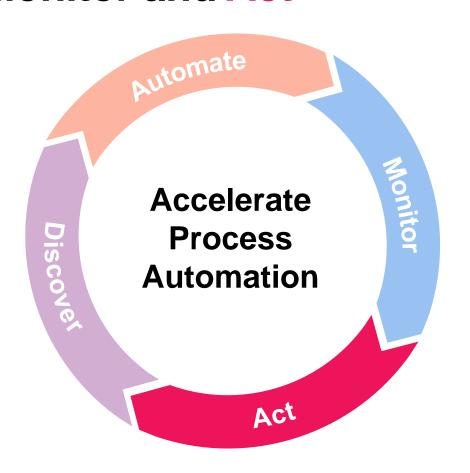


 Check processes after automation to ensure you're getting the performance lift you expected

 Add valuable context to automation and understand the impact it has on the endto-end process

 Apply custom business logic to process outcomes, ensuring alignment with business goals





- Take swift and intelligent action on process mining derived insights
- Assign robots to automatically handle tasks in Orchestrator
- Be alerted to any unwanted process deviations in near real-time with Action Center
- Maintain a view of your automated processes and stay agile in the face of constantly changing external factors.



The UiPath Platform: Process Mining



Scientifically discover automation opportunities, powered by AI and your people

What is new?

- · 2020.6
 - Actionable insights (Orchestrator integration)
 - Native SAP extraction
 - Performance improvements (Collapsible charts, Faster filters)
 - Other minor improvements
- 2020.10
 - New charts
 - Scalability & performance

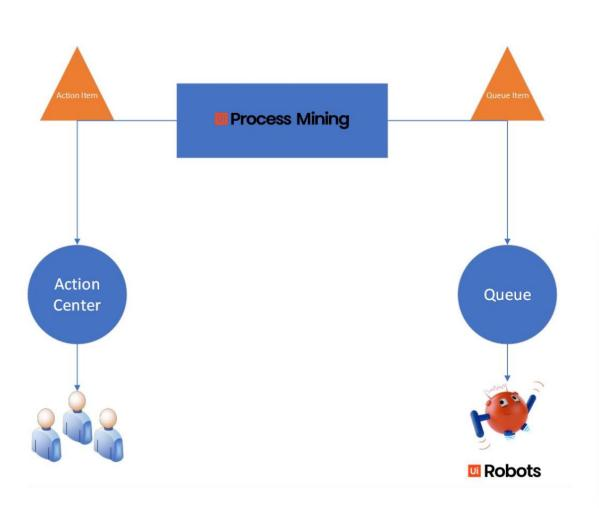
Connectors will be released independently on a monthly cadence

SAP O2C connector 1.0 - Expected later in 2020

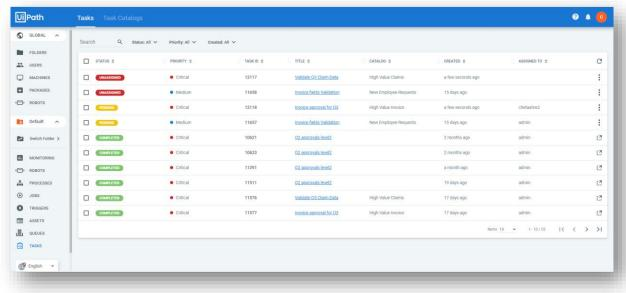


Process mining + RPA integration











Native SAP extraction



- Connect and extract your data directly from SAP
 - SAP R3
 - SAP ERP
 - SAP ECC 5.0
 - SAP ECC 6.0
 - S/4HANA
 - ..

```
// Connection string:
'Driver={SAP}; Host=10.10.10.10; SystemNumber=00; Username=MyUser; pass=secretPassword; client=100
; Language=EN'

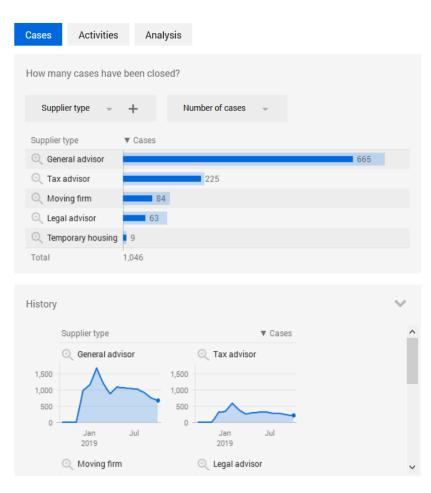
// Query:
'table=' + urlencode("EKPO") // Will retrieve all fields of all records of table EKPO
'table=' + urlencode("EKPO") + '&fields=' + urlencode(listtojson(["MANDT", "EBELN"])) // Will retrieve the MANDT and EBELN field for all records for table EKPO
```





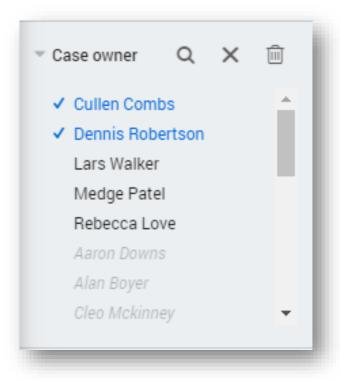
Performance improvements - Collapsible charts, Faster filtering

Collapsible charts



Faster filtering

Improved filtering resulting to up to 4x times faster results







Command line activation

The following new command-line functions are now available in the **DataServer** folder of the **UiPath Process Mining** installation:

- •ImportRelease to import releases either from a local file or a Git repository
- Activate Release to activate the release

Auto cleaning for development caches

Developer caches older than 30 days are now automatically deleted to preserve disk space

Description AutocleanWorkspaceCachesDays

Number of days after which cache files for developer workspaces are automatically deleted.

- Only cache files used for performance optimization are deleted, cached query result files are never deleted.
- Setting this option to 0 will disable automatically deleting old cache files.
- The check for old cache files is done approximately once a day, so you may need to wait up to 24 hours before seeing the effect of enabling this setting.

Default value

30

Examples

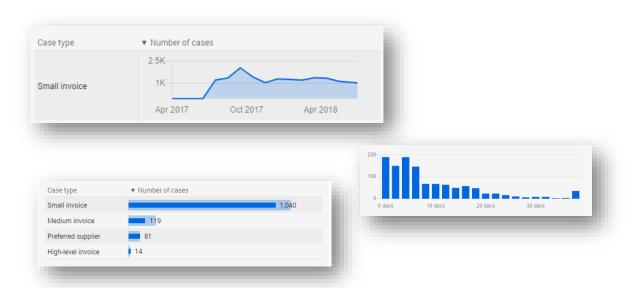
1 "AutocleanWorkspaceCachesDays": "30"





New charts

- 5 12x faster
- New charts for Bar chart, History chart and Distribution chart
- Faster by caching
- Smoother front-end experience

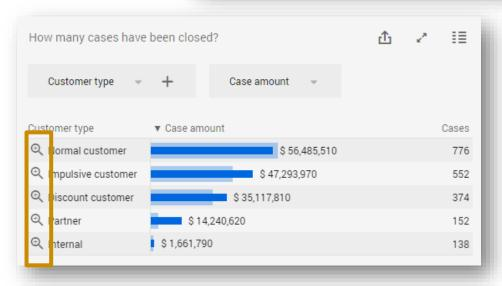


Scalability & Performance

New charts are easier to create

- Context metrics
- Drill downs








Demo

3








In Preview

Task Mining







The UiPath Platform: Discover



Scientifically discover automation opportunities, powered by AI

Task Mining Preview

Build a high-ROI automation pipeline with AI-powered task analysis

UiPath Task Mining **utilizes AI** to automatically capture and analyze the day-to-day tasks performed by your employees, construct the scientific process maps and **suggest automation ideas** with the highest ROI potential.

Benefits

Using advanced machine learning, **Task Mining** teases out frequent task patterns to build high-value automation pipeline



Low touch, high scale








Science-based



End-to-end automation



The UiPath Platform: Discover



Scientifically discover automation opportunities, powered by AI


Roadmap Task Mining

21.4 (April 2021)

- Cloud General Availability
- Automatic data capture on desktop without user intervention
- · Centralized recorder installation experience
- · Application whitelisting
- Data encryption at rest and in transit
- Centralized management portal and role based access
- · Frequent path as well as variance visualization
- Process view filtering options and curation experience
- · Show time spent on steps and across applications
- · Screenshot Slideshow of the process
- · Export to Word PDD and UiPath XAML File

21.10 (October 2021)

- On-Premise Availability
- PII data masking
- Non-english language support (Japanese)
- · More exporting options to BPMN and Task Capture
- · Integrations with major BI tools
- Additional features...



Additional Resources



Useful Resources



More detailed update courses will follow shortly...



Q&A time

